



LNN Between Bearings, Axially Split, Single-Stage, Double-Suction Pump



Experience In Motion





Pump Supplier to the World

Flowserve is the driving force in the global industrial pump marketplace. No other pump company in the world has the depth or breadth of expertise in the successful application of pre-engineered, engineered, and special purpose pumps and systems.

Life Cycle Cost Solutions

Flowserve provides pumping solutions that permit customers to reduce total life cycle costs and improve productivity, profitability and pumping system reliability.

Market-Focused Customer Support

Product and industry specialists develop effective proposals and solutions directed toward market and customer preferences. They offer technical advice and assistance throughout each stage of the product life cycle, beginning with the initial inquiry.

Broad Product Lines

Flowserve offers a wide range of complementary pump types, from pre-engineered process pumps to highly engineered and special purpose pumps and systems. Pumps are built to recognized global standards and customer specifications.

Pump designs include:

- · Single-stage process
- Between bearings single-stage
- Between bearings multistage
- Vertical
- Submersible motor
- · Positive displacement
- Nuclear
- · Specialty

Product Brands of Distinction

ACEC™ Centrifugal Pumps Aldrich™ Pumps Byron Jackson® Pumps Calder™ Energy Recovery Devices Cameron™ Pumps Durco[®] Process Pumps Flowserve[®] Pumps IDP[®] Pumps INNOMAG® Sealless Pumps Lawrence Pumps® Niigata Worthington™ Pumps Pacific[®] Pumps Scienco™ Pumps Sier-Bath[®] Rotary Pumps TKL™ Pumps United Centrifugal[®] Pumps Western Land Roller ™ Irrigation Pumps Wilson-Snyder[®] Pumps Worthington[®] Pumps

Worthington Simpson™ Pumps

LNN Between Bearings, Axially Split, Single-Stage Double-Suction Pump



Broad Hydraulic Coverage

The LNN series of double-suction axially split pumps is available with more than 200 impeller and volute combinations. User industry standards, specifications and references have been incorporated in the rotating element design, with particular emphasis on ease of maintenance. The integrated design philosophy provides optimum parts interchangeability of bearing housings, seal chambers, wear rings and shaft sleeves.


Typical Applications

- Water cooling
- Cooling tower
- Circulating
- High and low water lift
- Raw water transfer
- · Cargo loading and unloading
- District cooling and heating
- · Water pipeline
- · Fire protection
- Irrigation
- · Crude oil transfer
- Desalination
- · Marine services

Complementary Pump Designs

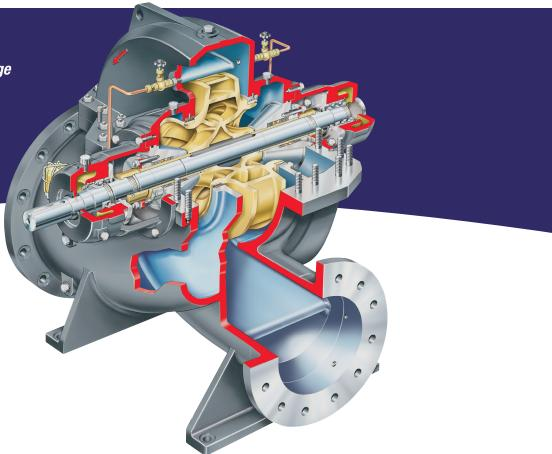
Flowserve also offers the following complementary pumps:

- · LR axially split, single-stage pump
- · EC axially split, multistage pump
- DVSH ISO 13709/API 610 (BB1) axially split, double-suction, single-stage pump
- DMX ISO 13709/API 610 (BB3) axially split, multistage pump
- · VTP vertical turbine pump
- · QL vertical, double-suction, double volute pump





LNN Between Bearings, Axially Split, Single-Stage Double-Suction Pump



The LNN series of pumps is the outcome of many years of experience in the design and manufacture of axially split casing pumps. State-of-the-art pump design technology from Flowserve has resulted in superior pump designs which offer broad hydraulic coverage, quiet operation, low NPSH requirements, high operating efficiency and low total cost of ownership.

Operating Parameters

- Flows to 30 000 m³/h (132 000 gpm)
- Heads to 300 m (985 ft)
- Pressures to 40 bar (580 psi)
- Temperatures to 140°C (285°F)
- Sizes to 125 mm (5 in) to 1200 mm (48 in)

Features and Benefits

Double Volute Design minimizes hydraulic radial forces in any condition down to the minimum flow, thereby reducing shaft deflection and increasing the service life of bearings, seals and wear rings.

Separate 360° Bearing Housings provide superior bearing stability and shaft support while easing maintenance. Perfect shaft alignment is assured by a full register fit to the casing. Axially Split Casing With Suction and Discharge Nozzles integrally cast in the lower casing half permits pump disassembly without disturbing the piping or driver. Upper casing half does not have to be removed to access bearings, packing, mechanical seals, sleeves or sleeve nuts.

Nozzle Flanges meet the dimensional requirements of ASME B16.1, B16.5 or ISO 7005 part 1 or 2. Flanges are available in sizes from Class 125 to Class 300 (ISO PN10 to PN63).

Standard Labyrinth-type Casing Wear Rings are positively locked by radial pins. Optional impeller wear rings are shrink fit and pinned securely.

Precision Cast, Double-suction Impeller provides hydraulic axial balance with minimal NPSHR and maximal efficiency. The rotor assembly is dynamically balanced to ISO 1940 to assure vibration-free operation.

Removable, One-piece Seal Chambers accommodate packing or mechanical seals and are easily converted from one to the other. A four-bolt gland attachment is used with mechanically sealed designs.

Sleeved Shaft is amply sized to transmit maximum power and prevent deflection and vibration. Materials range from steel to duplex stainless steel.

flowserve.com





LNN series pumps are offered with a variety of bearing designs. The standard radial bearing is a self-aligning, single row deep groove design. Depending on size and options, the thrust bearing is either a single row or a double row angular contact type. Grease lubrication is standard.

Options include:

- · Oil lubrication (oil bath or oil mist)
- · Force feed lubrication system
- · "V" ring seal or labyrinth bearing housing seals
- · Sleeve radial and ball or tilting pad thrust bearings

Flowserve engineers will help select the optimal construction based on ISO/API specifications, the application, and the speed and horsepower rating of the pump.

Materials of Construction

LNN series pumps are available in a wide range of materials to suit application needs. Available materials range from ASTM A48 cast iron to ASTM A890 duplex and super duplex stainless steels.

Pump Packages

Pump packages are provided to specification and can include lube oil piping, seal system, monitoring instruments and drive train mounting. Pumps fitted with diesel engine or steam turbine drivers also are available. Baseplate designs may include any of the following:

- · Conventional welded steel suitable for grouting
- · Skid-type, non-grouted
- Three-point support design
- Pre-grouted
- · API designs

Engineered Performance, Reliability and Versatility

Consisting of a double-suction impeller operating in a double volute casing, the LNN provides optimal hydraulic balance and maximal efficiency over its full operating range.

Multiple impeller designs exist for each casing, offering the flexibility to modify pump performance to meet future service conditions.





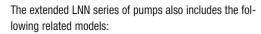
Options and Technical Data



Available Configurations

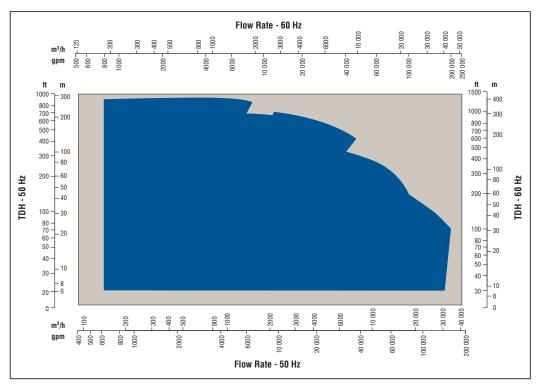
The LNN series pumps are available in numerous configurations and models to suit specific application requirements. The primary models are:

- LNN: Horizontal mounting with side suction and side discharge (standard)
- LNNV: Vertical motor mounting; motor may be mounted on pump or on upper floor with a universal joint (Cardan shaft)
- LNNC: Horizontal mounting with bottom suction and side discharge



· LN · LNH · LNST · LNE · LNS · LNGT

LNGT



LNN Range Chart

flowserve.com

Global Service and Technical Support







Life Cycle Cost Solutions

Typically, 90% of the total life cycle cost (LCC) of a pumping system is accumulated after the equipment is purchased and installed. Flowserve has developed a comprehensive suite of solutions aimed at providing customers with unprecedented value and cost savings throughout the life span of the pumping system. These solutions account for every facet of life cycle cost, including:

Capital Expenses

- Initial purchase
- Installation

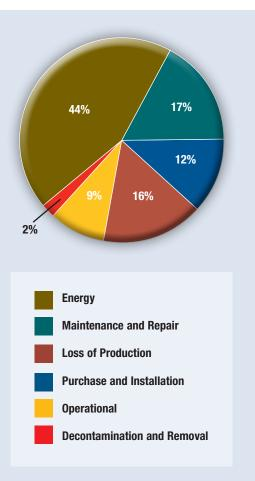
Operating Expenses

- · Energy consumption
- Maintenance
- · Production losses
- Environmental
- Inventory
- Operating
- Removal

Innovative Life Cycle Cost Solutions

- New Pump Selection
- Turnkey Engineering and Field Service
- Energy Management
- Pump Availability
- Proactive Maintenance
- Inventory Management

Typical Pump Life Cycle Costs¹



¹ While exact values may differ, these percentages are consistent with those published by leading pump manufacturers and end users, as well as industry associations and government agencies worldwide.



USA and Canada

Flowserve Corporation 5215 North O'Connor Blvd. Suite 700 Irving, Texas 75039-5421 USA Telephone: +1 937 890 5839

Europe, Middle East, Africa

Flowserve Corporation Parallelweg 13 4878 AH Etten-Leur The Netherlands Telephone: +31 76 502 8100

Latin America

Flowserve Corporation Martín Rodriguez 4460 B1644CGN-Victoria-San Fernando Buenos Aires, Argentina Telephone: +54 11 4006 8700 Telefax: +54 11 4714 1610

Asia Pacific

Flowserve Pte. Ltd. 10 Tuas Loop Singapore 637345 Telephone: +65 6771 0600 Telefax: +65 6862 2329

Bulletin PS-20-1j (EN/A4) September 2014. © 2014 Flowserve Corporation

To find your local Flowserve representative:

For more information about Flowserve Corporation, visit www.flowserve.com or call +1 937 890 5839.

flowserve.com