


MFD Forged End-Suction Pump for Nuclear Power Generation

Uncompromised reliability and safety with low total cost of ownership





Safe, reliable and cost-effective

Safety is a primary concern for nuclear power plant operators, but they also now must consider the costs of production. Equipment is designed to resist extremes such as earthquakes, thermal shock, high nozzle loads and environmental factors. The challenge today is to develop pumps that can survive extreme events, while ensuring lower total cost of ownership (TCO), reliability, maintainability, on-time delivery and efficiency.

That's why Flowserve introduced the MFD forged endsuction pump to ensure superior reliability in nuclear power generation applications.

Its compact yet robust design is capable of withstanding seismic events, thermal shock, high nozzle loads and a radioactive environment. Flowserve engineered the MFD pump to minimize cast and welded components, thus reducing the associated quality issues and scheduling delays. The pump also is designed to handle various types of fluids, including those containing particulates. Moreover, its simplified design with standardized parts provides the flexibility needed to cost-effectively make upgrades or retrofits due to future changes in service conditions or system modifications.

In addition, the MFD pump complies with RCC-M, PED Directive 97/23/EC and ASME Section III standards.

Key benefits

- Enhances safety and reliability with construction that withstands thermal shock to >80°C (176°F)
- Minimizes unplanned downtime (endurance tested to 400 hours, 50 start/stop and 50 flow variations)
- Increases mean time between repair (MTBR) by design with a bearing L10 >50k hours, robust shaft with low L3/D4 ratio
- Eases maintenance by reducing number of parts in addition to weld-less construction and a simplified yet strong baseplate
- Lowers lifecycle costs from a standardized, best-in-class power end that increases interchangeability while reducing inventory of critical spare parts
- Reduces chances of quality issues and associated delivery delays due to engineered design that minimizes castings and weldments

Target applications

- · Chilled water
- Closed loop cooling water
- · Containment heat removal
- Fuel pool cooling and purification
- Steam generator blowdown
- Liquid waste processing and discharge
- · Essential service water

Engineered for the complete lifecycle

Robust forged casing

- Replaces castings and welding to enable the casing to withstand high nozzle loads in normal and accidental conditions
- Thermal shock qualification has been validated by testing.

Heavy-duty bearing housing

- · Reduces vibrations and increased reliability
- Improves rotor response and stiffness
- A standardized bearing housing design reduces inventory of critical spare parts and enables interchangeability.

Optimized hydraulics

- Hydraulics are optimized via computational fluid dynamics (CFD) modeling to achieve the best performance at different points of operation.
- Diffuser design provides more precise adjustment to operating conditions and reduced radial loads.

Self-vented casing

- Reduces risk of gas entrainment during transient operations
- Eases commissioning

Back pullout design


- Simplifies maintenance, reduces time for repair by eliminating the need to disconnect from piping
- Requires less spare parts inventory and eases modification or upgrading, contributing to lower lifecycle costs

Integral flanges

- Provide higher nozzle load tolerances and increase application flexibility
- No welding required; can be customized to mating flanges

Special configurations

• Enhance flexibility with vertical and centerline mounting





Operating parameters

• Flows to: 850 m³/h (3,750 gpm); higher flows on demand/optional

• Heads to: 140 m (460 ft)

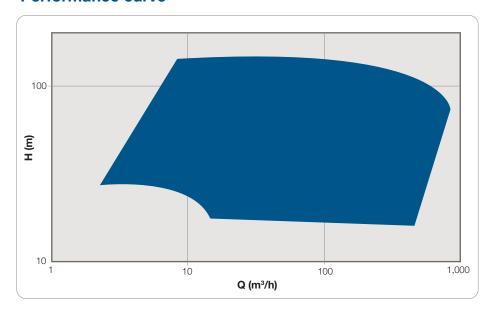
• Pressures: up to 35 bar (508 psi); higher pressures optional

• Temperature: -29°C to 260°C (-20°F to 500°F)

 Sizes: 18 sizes with discharges from 32 to 250 mm (1.25 to 10 in); larger sizes on demand/optional

 For alternative duties, sizes and configurations, please contact your sales representative.

Performance curve



Flowserve Corporation 5215 North O'Connor Blvd. Suite 700 Irving, Texas 75039-5421 USA Telephone: +1 937 890 5839

PUFLY000376-00 (EN/A4) September 2021

Flowserve Corporation has established industry leadership in the design and manufacture of its products. When properly selected, this Flowserve product is designed to perform its intended function safely during its useful life. However, the purchaser or user of Flowserve products should be aware that Flowserve products might be used in numerous applications under a wide variety of industrial service conditions. Although Flowserve can provide general guidelines, it cannot provide specific data and warnings for all possible applications. The purchaser/user must therefore assume the ultimate responsibility for the proper sizing and selection, installation, operation, and maintenance of Flowserve products. The purchaser/user should read and understand the Installation Instructions included with the product, and train its employees and contractors in the safe use of Flowserve products in connection with the specific application.

While the information and specifications contained in this literature are believed to be accurate, they are supplied for informative purposes only and should not be considered certified or as a guarantee of satisfactory results by reliance thereon. Nothing contained herein is to be construed as a warranty or guarantee, express or implied, regarding any matter with respect to this product. Because Flowserve is continually improving and upgrading its product design, the specifications, dimensions and information contained herein are subject to change without notice. Should any question arise concerning these provisions, the purchaser/user should contact Flowserve Corporation at any one of its worldwide operations or offices.

©2021 Flowserve Corporation. All rights reserved. This document contains registered and unregistered trademarks of Flowserve Corporation. Other company, product, or service names may be trademarks or service marks of their respective companies.